
Low Capacitance Bidirectional ESD and Transient Voltage Protection

SD1208D52L **SOD523**



Pinout and Functional Block Diagram



Applications

- Microprocessor based equipment
- Cell Phone Handsets and Accessories
- Personal Digital Assistants (PDA's)
- Notebooks, Desktops, and Servers
- Portable Instrumentation
- Networking and Telecom
- Serial and Parallel Ports
- Peripherals
- Pagers

Order Information

Description

The SD1208D52L is designed to protect voltage sensitive component from ESD and transient voltage events. Excellent clamping capability, low leakage, and fast response time, make these parts ideal for ESD protection on designs where board space is at a premium. Because of its small size, it is suited for use in cellular phones, portable devices, digital cameras, power supplies and many other portable applications where board space comes at a premium. Also because of its low capacitance, it is suited for use in high frequency designs such as high speed line application. This device has been specifically designed to protect sensitive components which are connected to data and transmission lines from overvoltage caused by ESD (electrostatic discharge), and EFT (electrical fast transients).

Features

- ESD Per IEC 61000-4-2 ± 30 kV (Contact)
- ESD Per IEC 61000-4-2 ± 30 kV (Air)
- IEC61000-4-4 (EFT) 40 A (5 / 50 ns)
- IEC61000-4-5(Lightning): 8 A (8 / 20 μs)
- Protects One Vcc or Data Line
- Low Clamping Voltage
- Low Leakage Current
- Low Capacitance
- High Temperature to Reflow Soldering Guaranteed: 260 °C / 10 sec
- Flammability Rating: UL 94 V-0
- Halogen Free and RoHS Compliant

Туре	Package	Marking Code	Delivery Form	Delivery Quantity
SD1208D52L	SOD523	AXB	7" T&R	5000 PCS

Limiting Values

(T_A = 25 °C, unless otherwise specified)

Symbol	Parameter	Conditions	Min	Max	Unit
		IEC 61000-4-2; Contact Discharge	-	30	kV
V _{ESD} Electros	Electrostatic Discharge Voltage	IEC 61000-4-2; Air Discharge	-	30	kV
I _{PP}	Peak Pulse Power (8 / 20 μs)	-		8	Α
T _A	Operating Temperature Range	-	-55	125	°C
T _{stg}	Storage Temperature Range	-	-55	150	°C

+86 592-571-5838 www.SETsafe.com www.SETfuse.com E-mail: sales@SETfuse.com



Low Capacitance Bidirectional ESD and Transient Voltage Protection

SD1208D52L **SOD523**

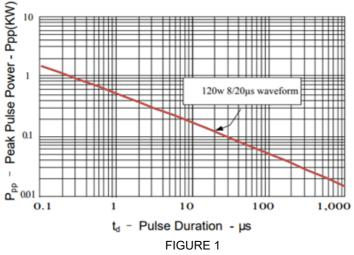
Electrical Characteristics

(T_A = 25 °C, unless otherwise specified)

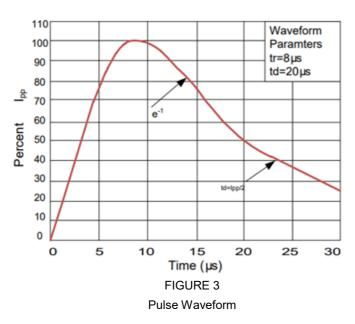
Symbol	Parameter	Conditions	Min	Тур	Max	Unit
V _{RWM}	Reverse Working Voltage	-	-	-	12	V
V_{BR}	Reverse Breakdown Voltage	I _T = 1 mA	13.3	-	-	V
I _R	Reverse Leakage Current	V _{RWM} = 5 V	-		0.5	μA
V _C	Clamping Voltage	$I_{PP} = 8 \text{ A}, t_p = 8 / 20 \mu\text{s}$	-	16	-	V
CJ	Junction Capacitance	V _R = 0 V, Measured at 1 MHz	-	10	-	pF

Performance Curve for Reference

(T_A=25 °C unless otherwise noted)



Peak Pulse Power VS. Pulse Time



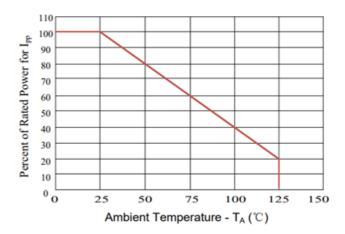
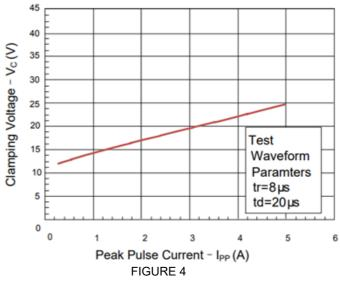


FIGURE 2 Power Derating Curve

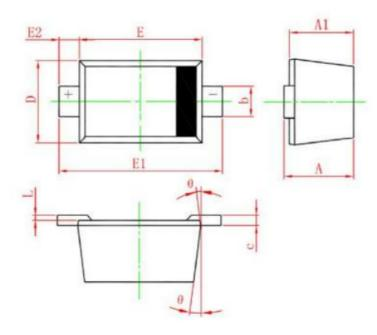




Low Capacitance Bidirectional ESD and Transient Voltage Protection

SD1208D52L **SOD523**

Package Dimensions - SOD523



Symbol	Millimeters		Inches		
- Cymber	Min.	Max.	Min.	Max.	
Α	0.51	0.77	0.020	0.031	
A1	0.50	0.70	0.020	0.028	
b	0.25	0.35	0.010	0.014	
С	0.08	0.15	0.003	0.006	
D	0.70	0.90	0.028	0.035	
Е	1.10	1.30	0.043	0.051	
E1	1.50	1.70	0.059	0.067	
E2	0.20 REF		0.008 REF		
L	0.01	0.07	0.001	0.003	
φ	7 ° REF		-	7 ° REF	

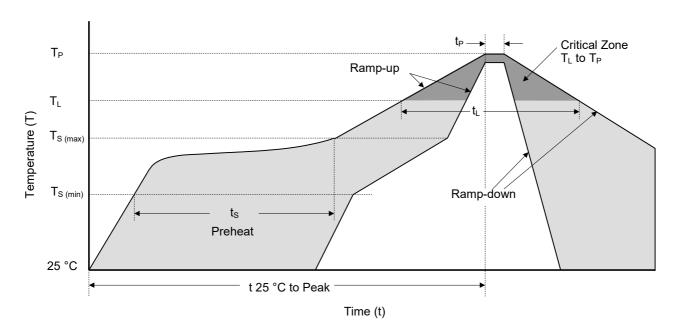
+86 592-571-5838 www.SETsafe.com www.SETfuse.com E-mail: sales@SETfuse.com



Low Capacitance Bidirectional ESD and Transient Voltage Protection

SD1208D52L **SOD523**

Soldering Parameters



Reflowing Condition

Reflow Solderi	Lead-Free Assembly		
	Temperature Min (T _{S (min)})	150 °C	
Pre-heat	Temperature Max (T _{S (max)})	200 °C	
	Time (min to max) (t _s)	60 ~ 120 seconds	
Average Ramp Up Rate (L	Average Ramp Up Rate (Liquidus Temp (TL) to Peak		
T _S (max) to T _L	T _S (max) to T _L Ramp-up Rate		
D 6	Temperature (T _L) (Liquidus)	217 °C	
Reflow	Time (min to max) (t _L)	60 ~ 150 seconds	
Peak Temperature (T _P)		260 ^{+0/-5} °C	
Time of within 5 °C of Act	20 ~ 40 seconds		
Ramp-do	6 °C / second max.		
Time from 25 °C to	8 Minutes max.		
Do Not Exceed		260 °C	



Low Capacitance Bidirectional ESD and Transient Voltage Protection

SD1208D52L **SOD523**



Usage

- 1. TVS must be operated in the specified ambient temp.
- 2. Do not clean the TVS with strong polar solvent such as ketone, esters, benzene and halogenated hydrocarbon, to avoid damaging the encapsulating layer.
- 3. Please do not apply severe vibration, shock or pressure to TVS, to avoid element cracking.

Replacement

- 1. If TVS is visually damaged, please replace it.
- 2. TVS is a non-repairable product. For safety sake, please use equivalent TVS for replacement.

Storage

- 1. Storage Temp. Range: (-55 to 150) °C.
- 2. Do not store the TVS at the high temp., high humidity or corrosive gas environment, to avoid influencing the solder- ability of the lead wires. The product shall be used up within 1 year after receiving the goods.

Environmental Conditions

- 1. TVS should not be exposed to the open air, nor direct sunshine.
- 2. TVS should avoid rain, water vapor or other condition of high temp. and high humidity.
- 3. TVS should avoid sand dust, salt mist, or other harmful gases.

Max. Typical Capacitance of TVS

1. The typical capacitance of TVS is listed in the specifications. Designers may refer to it when designing TVS in High frequency circuit.

Installation Mechanical Stress

- 1. Do not knock TVS when installing, to avoid mechanical damage.
- 2. Please do not apply severe vibration, shock or pressure to TVS, to avoid surface resin or element cracking.